

GUJCOT TRADE ASSOCIATION WEEKLY REPORT 28-Nov-2020

Market Movement from 23rd Nov 2020 to 28th Nov 2020

- On Monday market started this week with bullish trend with news of success of more COVID-19 vaccine but after that market remained stable during the week.
 Before Thanksgiving holiday market saw huge volatility but on Friday ICE March future was able to close the week with 28 points weekly gain.
- U.S. Export Sales was bullish with lower prices Vietnam (169,500 bales) and Bangladesh (89,400 bales) were major buyers.
- Monday Indian physical market started with bullish trend but moved continuously downside during the week. Indian market looked over bought and kapas rate was higher than MSP so, market saw the correction of nearly 1,000 Rs. per candy. Firm cottonseed rate supported ginners.
- CCI is supporting the market with MSP procurement. Till date CCI has procured nearly 26 lakh bales equivalent kapas. CCI also is selling on regular bases.
- All India daily arrivals remained nearly 2,70,000 to 3,00,000 bales a day.
- Daily arrival in Gujarat was nearly 55,000 bales a day.
- Gujcot spot rate remained between 41,150 to 42,250 during this week.
- Indian rupee remained stronger between 73.88 to 74.10 against.



WEEKLY REPORT 28-Nov-2020

Global

US Weekly Export Sales

- Net UPLAND sales of 3,54,700 RB for 2020-2021 were up noticeably from the previous week and up 84 percent from the prior 4-week average. Increases primarily for Vietnam (1,69,500 RB, including decreases of 13,200 RB), Bangladesh (89,400 RB), Turkey (28,700 RB), China (28,000 RB, including 900 RB switched from Hong Kong and decreases of 63,900 RB), and Pakistan (10,500 RB), were offset by reductions for Hong Kong (900 RB) and Costa Rica (400 RB).
- For 2021-2022, net UPLAND sales of 38,500 RB were for China (37,000 RB), Mexico (1,100 RB), and Costa Rica (400 RB).
- UPLAND Exports of 1,83,000 RB were down
 34 percent from the previous week and 32
 percent from the prior 4-week
 average. Exports were primarily to China
 (89,500 RB), Vietnam (20,900 RB), Pakistan
 (19,700 RB), Mexico (16,700 RB), and Bangladesh (8,400 RB).

US Export Sales	19-Nov-2020			
Marketing Year 2020-21				
Upland Gross Sales	4,35,700			
Cancellation	81,100			
Net Upland Sales	3,54,600			
PIMA Gross Sales	28,100			
Cancellation	1,200			
Net PIMA Sales	26,900			
Total Gross Sales	4,63,800			
Total Cancellation	82,300			
Total Net Sales	3,81,500			
Shipme	ents			
UPLAND	1,83,000			
PIMA	21,700			
Total Shipment	2,04,700			
Marketing Yea	ar 2021-22			
Net Upland Sales	38,500			
Net PIMA Sales	0			
Total Net Sales	38,500			
All Figures in US	Running Bale			

- Net sales of PIMA totaling 26,900 RB were up noticeably from the previous week and up 45 percent from the prior 4-week average. Increases primarily for China (10,400 RB), Vietnam (4,900 RB), India (4,500 RB, including decreases of 100 RB), Peru (2,900 RB), and Hong Kong (2,600 RB), were offset by reductions for Bangladesh (1,000 RB) and Switzerland (400 RB).
- PIMA Exports of 21,700 RB were up 14 percent from the previous week and 11 percent from the prior 4-week average. The destinations were primarily to India (6,700 RB), Bangladesh (5,000 RB), China (4,300 RB), Vietnam (1,900 RB), and Pakistan (1,900 RB).



GUJCOT TRADE ASSOCIATION WEEKLY REPORT 28-Nov-2020

Gujarat Spot Rate Weekly Changes							
Variety	Staple Length	Mic.	21-11-2020	28-11-2020	Change	Change (in Per.)	
					w/w	w/w	
Shankar 6	29 mm	3.8	41,900	41,250	-650	-1.58%	
V-797	V-797 13 % Trash		27,250	27,000	-250	-0.93%	
MCX Spot Rate		19,890	19,950	60	0.30%		
USD-INR Exchange			74.16	74.05	-0.11	-0.15%	

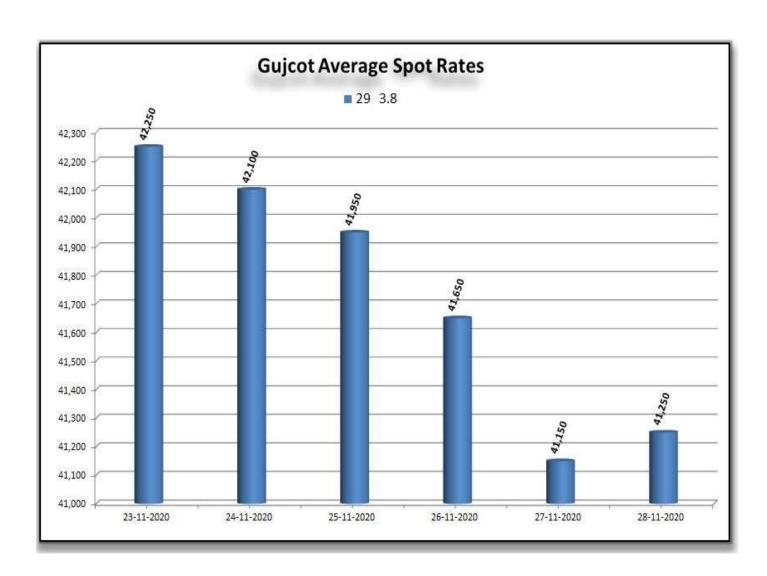
Average Rate of Last week							
Variety			Price	Range			
	Staple Length	Mic.	Low	High	Average Of 6 Days		
Shankar 6	29	3.8	41,150	42,250	41,725		
Shankar 6	28.5	3.7	No Quote	No Quote	No Quote		
Shankar 6	28	3.6	No Quote	No Quote	No Quote		
Shankar 6	27	3.2	No Quote	No Quote	No Quote		
Shankar 6	26	3.0	No Quote	No Quote	No Quote		
V-797	13% Trash		26,950	27,550	27,183		
M	CX Spot Rate		19,950	20,340	20,113		
USD Exchange Rate			73.88	74.10	74.00		

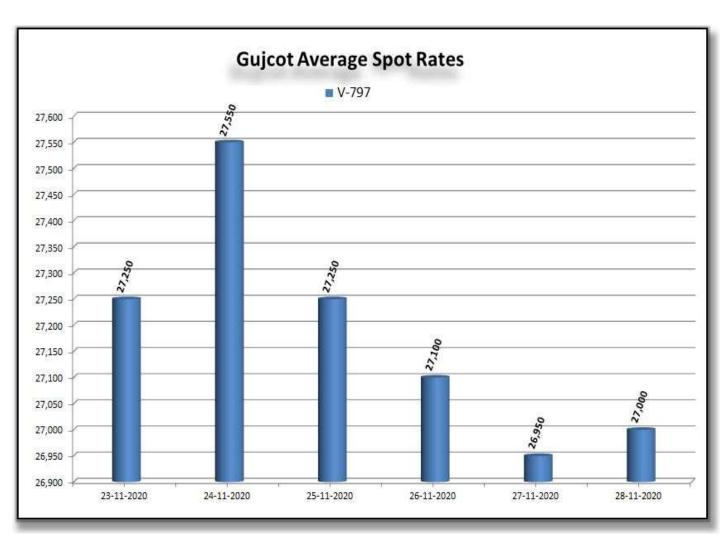
Rate of Last Week						
Date	29 3.8	V-797	MCX Spot Rate	USD-INR Exchange		
23-11-2020	42,250	27,250	20,340	74.10		
24-11-2020	42,100	27,550	20,200	74.00		
25-11-2020	41,950	27,250	20,170	73.91		
26-11-2020	41,650	27,100	20,070	73.88		
27-11-2020	41,150	26,950	19,950	74.05		
28-11-2020	41,250	27,000	19,950	74.05		



WEEKLY REPORT

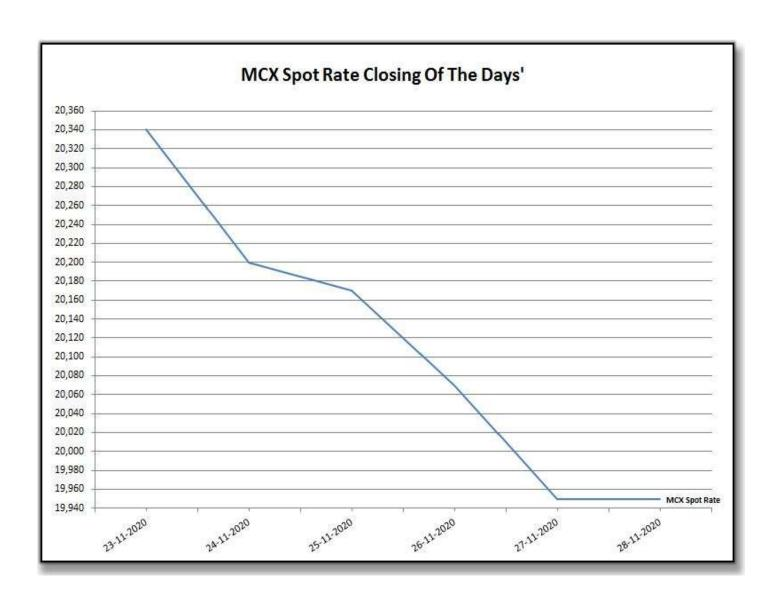
28-Nov-2020

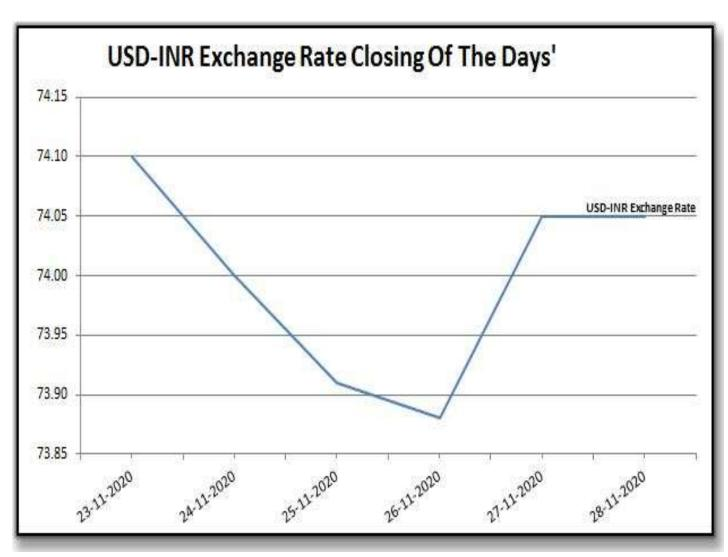






WEEKLY REPORT 28-Nov-2020

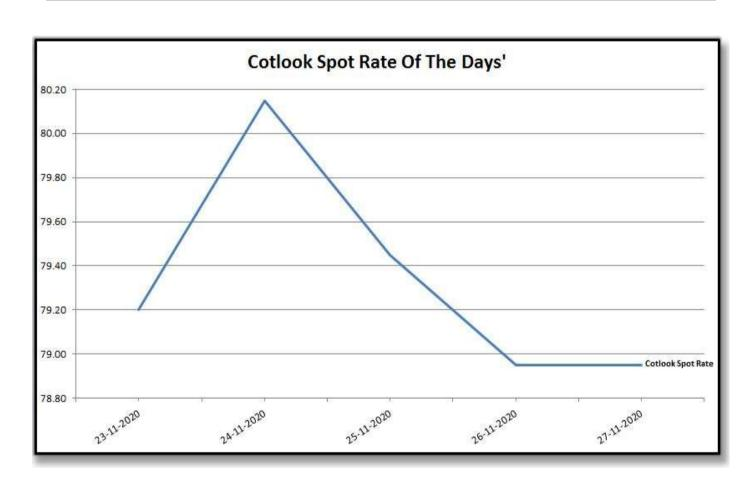


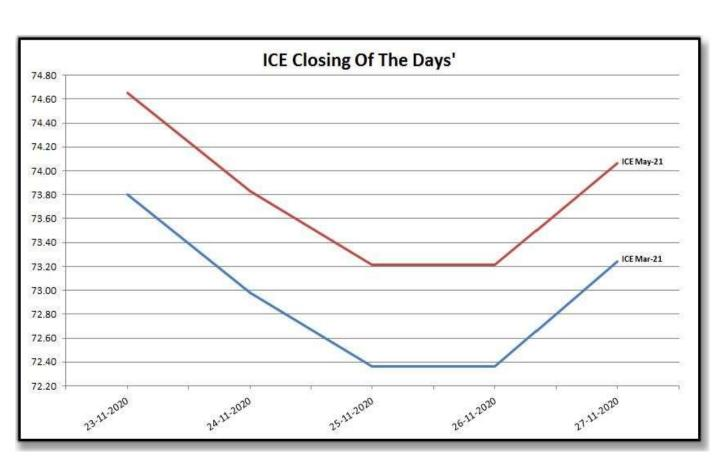




WEEKLY REPORT 28-Nov-2020

Foreign Indices						
Date	Cotlook	IC	E			
	Spot Rate	Mar-21	May-21			
23-11-2020	79.20	73.80	74.65			
24-11-2020	80.15	72.98	73.83			
25-11-2020	79.45	72.36	73.21			
26-11-2020	78.95	72.36	73.21			
27-11-2020	78.95	73.24	74.06			

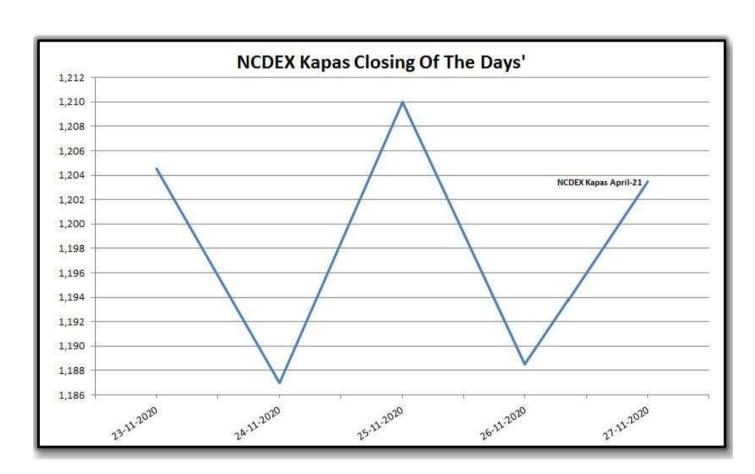


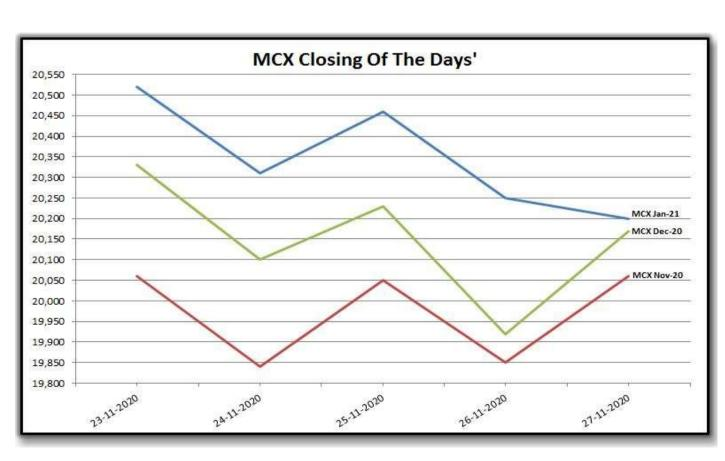




WEEKLY REPORT 28-Nov-2020

Indian Indices						
Data	NCDEX Kapas	MCX				
Date	30-Apr-2021	Nov-20	Dec-20	Jan-21		
23-11-2020	1,204.50	20,060	20,330	20,520		
24-11-2020	1,187.00	19,840	20,100	20,310		
25-11-2020	1,210.00	20,050	20,230	20,460		
26-11-2020	1,188.50	19,850	19,920	20,250		
27-11-2020	1,203.50	20,060	20,170	20,200		



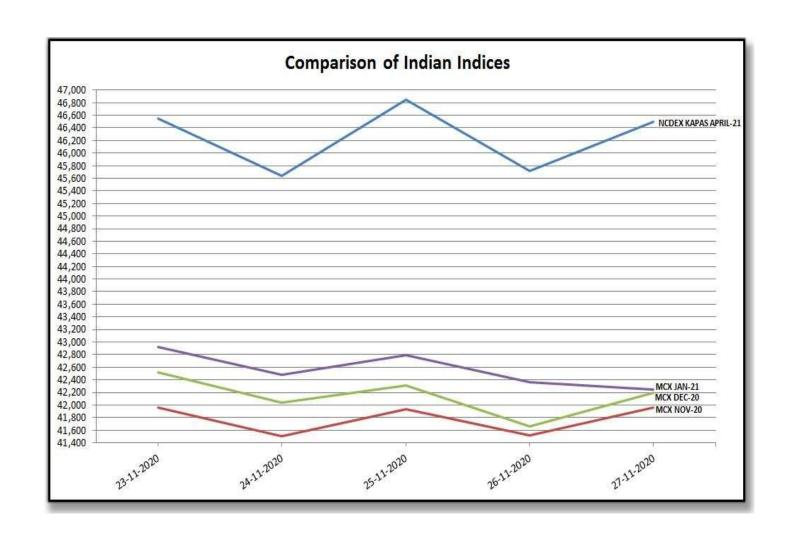




WEEKLY REPORT 28-Nov-2020

Indian Indices in Candy Rate						
Data	NCDEX Kapas	MCX				
Date	April	Nov-20	Dec-20	Jan-21		
23-11-2020	46,555	41,960	42,524	42,922		
24-11-2020	45,640	41,499	42,043	42,482		
25-11-2020	46,842	41,939	42,315	42,796		
26-11-2020	45,718	41,520	41,667	42,357		
27-11-2020	46,503	41,960	42,190	42,252		

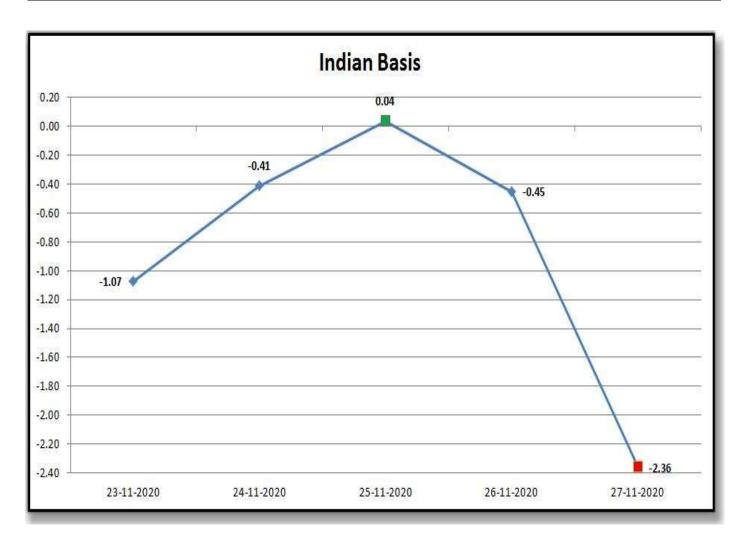
Remark :- For NCDEX Kapas we have taken seed rate 550/20 Kg to convert in Candy.





GUJCOT TRADE ASSOCIATION WEEKLY REPORT 28-Nov-2020

Indian Basis							
DATE	29 MM	USD-INR	CENTS/LB	ICE MAR	BASIS		
23-11-2020	42,250	74.10	72.73	73.80	-1.07		
24-11-2020	42,100	74.00	72.57	72.98	-0.41		
25-11-2020	41,950	73.91	72.40	72.36	0.04		
26-11-2020	41,650	73.88	71.91	72.36	-0.45		
27-11-2020	41,150	74.05	70.88	73.24	-2.36		





WEEKLY REPORT

28-Nov-2020

IN THE WEEK AHEAD

- Friday at 2:30 p.m. Central Commitments of Traders
- Monday at 3:00 p.m. Central Crop Progress Report
- Thursday at 7:30 a.m. Central Export Sales Report
- Thursday at 2:30 p.m. Central Cotton-On-Call

One stop solution for all cotton related reports and information.

Visit https://www.gujcot.com. It's updated every day in real time.

You can view

- Gujarat Daily Spot Rate at 5:30 pm and Historical Data
- Gujarat Latest Pressing Report and Historical Data
- Daily Weather Report
- Cotton Advisory Board Balance sheet and Area, Production, Yield reports from cotton season 1991-1992 to 2017-2018 estimate available from Menu->Reports
- All Historical Gujcot Weekly Reports Menu->Reports
- All India Cotton Sowing data
- Gujarat Cotton Sowing District wise Report
- US Export Sales Report
- US Crop Progress Report
- China Cotton Auction Update
- International Cotton Indices and Spot Rates.
- USDA WASDE Report
- ICE Cotton On Call Report
- And All other National & International reports and upcoming events

Report Sponsors:

Click on Sponsor's Logo to visit Sponsor's Website







Dharmdeep Commodities Pvt. Ltd.

Report prepared by

Kalpesh Patel

Manager

Gujcot Trade Association